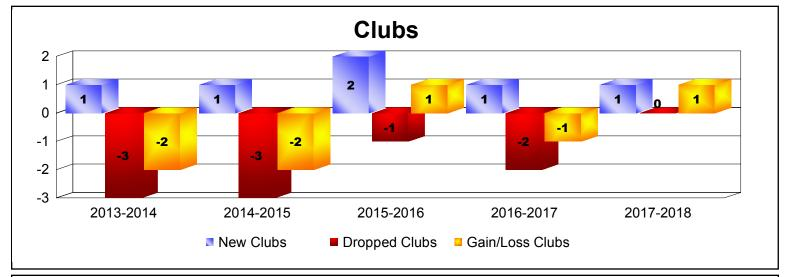
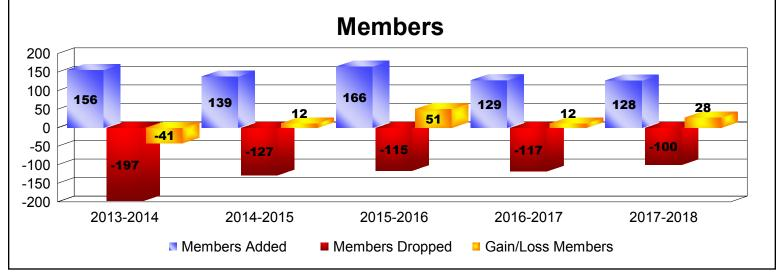
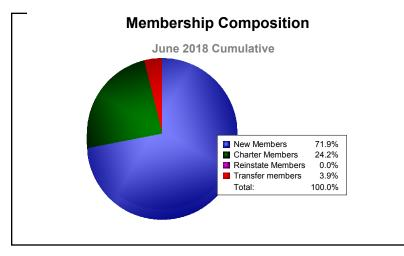
District 118 E

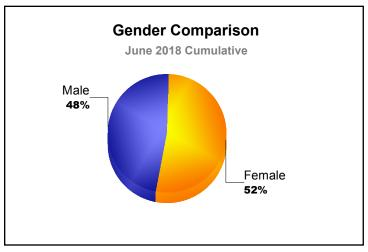
As of June 2018 Cumulative

Year	New Clubs	Dropped Clubs	Gain/ Loss Clubs	New Members	Charter Members	Reinstate Members	Transfer Members	Total Member Added	Total Members Dropped	Gain/ Loss Members
2013-2014	1	-3	-2	84	46	22	4	156	-197	-41
2014-2015	1	-3	-2	96	29	5	9	139	-127	12
2015-2016	2	-1	1	99	56	8	3	166	-115	51
2016-2017	1	-2	-1	91	31	0	7	129	-117	12
2017-2018	1	0	1	92	31	0	5	128	-100	28
Average	1	-2	-1	92	39	7	6	144	-131	12









MBR0065 Page 1 of 1 8/27/2018 9:28:07AM